

Presents the Flower, Fruit & Veg, Home Produce, Photography, Art and Craft Show

THE AYTON (& DISTRICT) SHOW 2025

Saturday 6th September 2025 at the Ayton Primary School with Teas at the Ayton Bowling Club



Exhibit Setup 8–10am Public Admission 1–4pm

Entry Forms to be received by Friday August 29th. NO LATE ENTRIES PLEASE!

To enter the show a cost of £2 cash is payable on the day to include unlimited class entry fees and free admission. Under 18s free. Public Admission by Cash Donation.







artwork by Holly McGregor



Welcome to the Ayton Show 2025!

Welcome, we hope you enjoy this year's show, we hope it is as great as our 3 previous years and we wish to thank all those who have entered or volun-teered and helped to make it the success it has been.

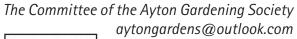
We are keen to understand how we could make the show better and would love to hear from anyone who would like to get involved in the planning or running of the show – please talk to any of the committee members or volunteers at the show. You can also contact us via social media or email.

We were keen to keep the schedule free and have done so for another year. Please send your entry forms in as soon as possible using the form in the schedule or online, and please be ready to pay for your £2 entry when you turn up on the day to stage your entries – cash payment please.

We really look forward to seeing you at the show. Have fun getting your entries ready!









You can find us on our website: http://www.aytongardens.com

Image: Construction of the second se

The Ayton Gardening Society

Chairman	Caroline Lathe
Treasurer	Margaret Fairley
Social Media	Carol Cliffe
Minute Secretary	Fiona McAdam
Society Members	Carole Fairbairn
	Tania Hyde
	Jen Logan
	Rhonda Noble
	Joanna Payne



Information for the Day

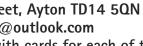
Certificates will be awarded for First, Second and Third in each class Teas will be served in the Bowling Club from 2–4.30 pm Norham Brass Band will play during the afternoon Tombola from 2 pm Wheelchair access is available in both the School and the Bowling Club

Toilets are available in the School and in the Bowling Club

Dogs are not permitted in either building

Rules

- 1. Competition entry will be £2.00/exhibitor, this will cover all show entries made by that person and also allows entry to and a right to vote at our AGM.
- 2. The competition entry form can be found in this schedule or downloaded from the website: http://www.aytongardens.com
- 3. Competition entry forms must be returned by Friday 29th August 2025. The form may be posted or handed in to: Lenzie House, 3 High Street, Ayton TD14 5QN or emailed to: aytongardens@outlook.com
- 4. Exhibitors will be provided with cards for each of their exhibits on the day of the show on payment of £2 entry fee (CASH only).
- 5. Any exhibitor of 18 years or less must complete an entry form as above but entry is free.
- 6. Articles not entered will not be accepted. Late entries will not be accepted.
- 7. The hall will be open for competitors from 8am on the morning of the show.
- 8. All articles for competition must be in the hall and displayed before 10.00am.
- 9. Not more than 2 entries per class allowed.
- 10. In all cases the Judge's decision is final.
- 11. All exhibits must have been produced/made by the exhibitor themselves.
- 12. The Committee shall not be held responsible for loss or damage to exhibits during or after the show.
- 13. The show will be open to the public between 1-4pm, after judging is complete.
- 14. Exhibitors are to remove all their entries from the hall as soon as possible after 4pm, any remaining after 4.30pm will be cleared and disposed of by the Committee.
- 15. Any questions about the eligibility of an exhibit or the interpretation of the rules shall be decided by the Committee, whose decision is final.



Classes

Flowers and Floral Art

(All flowers and plants to be homegrown except the Floral Wreath class 16)

- One geranium plant (not exceeding 20cm diameter pot) 1
- 2 One flowering pot plant (not exceeding 20cm diameter pot)
- 3 One foliage pot plant (not exceeding 20cm diameter pot)
- One pot plant/plants of special interest in one container (any variety) 4
- One single rose bloom 5
- One vase of three roses (dissimilar) 6
- One vase of three dahlia blooms 7
- Six fuchsia heads on a board 8
- 9 One vase of mixed annuals (any mixture)
- Arrangement of mixed garden flowers (not shop bought) 10
- Arrangement of dried grasses/seed heads 11
- Floating arrangement in a bowl 12
- Floral arrangement as a table centrepiece 13
- An arrangement of herbs in a kitchen utensil/container 14
- Miniature floral arrangement in a tea cup 15
- Floral wreath (max diameter 40cm) 16

Fruit and Vegetables

(Classes marked with * may be cut and tasted by the judge)

- Heaviest vegetable marrow 17
- Four potatoes 18
- 19 Heaviest potato
- 20 Three carrots
- 21 Longest carrot (crown to root tip)
- One cucumber * 22
- One red pepper * 23
- 24 Two chilli peppers (same variety)
- Three beetroot (leaves and root not cut) 25
- Four runner beans 26
- Four french beans 27
- One cabbage 28
- Three stalks rhubarb 29
- 30 Three courgettes





- 31 Four onions
- 32 Four eating apples (green) *
- 33 Four eating apples (coloured) *
- 34 Four cooking apples
- 35 Six plums *
- 36 Six cherry tomatoes *
- 37 Four large tomatoes *
- 38 Strangest shaped fruit/vegetable (judge's choice)

Home Produce

- 39 Three fruit scones
- 40 Three cheese scones
- 41 One loaf of bread, any variety (bread makers allowed)
- 42 Three muffins (sweet or savoury)
- 43 Three Cornish Fairings as per recipe below

Cornish Fairings Recipe (class 43)

100g plain flour 1/4 level teaspoon ground ginger 1/4 level teaspoon ground mixed spice 1/4 level teaspoon ground cinnamon ½ level teaspoon bicarbonate of soda50g softened butter50g caster sugar75g golden syrup

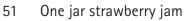
Oven temperature: 180°C / Fan 160°C / Gas 4

Measure the flour, spices and bicarbonate of soda into a bowl. Rub the butter into the flour with your fingertips until the mixture resembles breadcrumbs, then mix in the sugar.

Gently heat the golden syrup and stir into the mixture to make a soft dough. Roll the dough into 24 balls roughly the size of a cherry and place on a lightly greased baking tray, allowing room for them to spread.

Bake in a pre-heated oven for about 10 minutes, then take the baking tray out of the oven and carefully hit on a solid surface to make the biscuits crack and spread. Bake for a further 5 minutes until they are a good even brown. Lift off the baking tray and leave to cool on a wire rack.

- 44 Madeira cake
- 45 Lemon drizzle (2lb loaf tin, liner allowed)
- 46 Gingerbread (2lb loaf tin, liner allowed)
- 47 Three pieces of traybake
- 48 Victoria sandwich cake (jam-filled, no topping)
- 49 Swiss roll (any flavour)
- 50 Three shortbread biscuits or fingers



- 52 One jar raspberry jam
- 53 One jar fruit jam (please label the variety)
- 54 One jar fruit jelly (please label the variety)
- 55 One jar marmalade
- 56 One jar chutney or relish (please label the variety)
- 57 One bottle homemade alcohol or liqueur (please label the variety)
- 58 One bottle homemade cordial (please label the variety)
- 59 One jar of runny honey
- 60 One jar of set honey

Photography

(Maximum size of photograph to be 20 x 25cm)

- 61 Photograph from your garden
- 62 Photograph of a bridge
- 63 Photograph of a sunset
- 64 A black and white photograph (any subject)

Art

(Artwork can be framed or unframed)

- 65 An animal or bird (any medium)
- 66 Mixed media to include collage (any subject)
- 67 A city or townscape (any medium)
- 68 A botanical illustration (any medium, any size)

Craft

(All items submitted should have been crafted in the last year)

- 69 A crocheted cushion cover
- 70 A knitted child's jumper or cardigan
- 71 A cross stitched item
- 72 An embroidered item
- 73 An item of jewellery
- 74 A small item made of wood
- 75 A birthday card (any medium)
- 76 A christmas tree decoration (any medium)
- 77 A lap quilt using scrap fabric (lap quilts are designed to be used when



sitting, are smaller than traditional quilts and should measure from 90 x 75cm to 150 x 125cm)

> Please note the lap quilts are to be donated to Saltgreens Residential Care Home, Eyemouth

An item in any craft not specified above 78

Children's Open Section

(Open to all children under 18 years. Please display age on entry form.)

- Collage or applique on the printed picture of a snail or a whale 79 (provided by school or download from website)
- Paint or draw on a rock or pebble 80
- Make a home for nature eq. hedgehog house, bug hotel or bird house 81
- 82 Decorate a biscuit or cupcake
- Create a model from Lego or other toy bricks 83
- A vase of flowers from your garden 84
- Draw or paint a garden creature for next year's show (we've had bees, 85 hedgehogs, ladybirds and snails so far)
- Any other craft not mentioned in the above classes 86
- Art section: An animal or bird (any medium) 87 Mixed media to include collage (any subject) A city or townscape (any medium)

Children are also welcome to enter any of the adult categories, except art but including photography

Children's School Section

Artwork – to be chosen and displayed by school: Class 1, Class 2 and Class 3 Handwritten Work – to be chosen and displayed by school: Class 1, Class 2 and Class 3

Snail quiz with a picture tie-breaker - to be distributed by school







Tear off and return

THE AYTON SHOW **Entry Form**

To be returned to: Lenzie House, 3, High Street, Ayton TD14 5QN by Friday 29th August 2025

(See Rule 3)

Please write the number of each class you wish to enter below:

Personal information provided by you on this entry form will only be used to contact you in relation to your entries. Your information will not be shared with any third parties.

I have read the rules and hereby declare that the above entries for the competition are Bona Fide all my own work or growth.

Signed	Print name
Address	
Email contact	

Ayton Gardening Society would like to say

MANY THANKS!

to Ayton Bowling Club for hosting the teas again this year.



Come and try bowling ... all the necessary coaching and equipment available. Competitive or just for fun. All the family welcome.



Ayton and District Bowling Club

018907 81928

radig serving the commutity



Ayton Mini Market

would like to wish the Ayton (& District) Show a very successful show day

Open Monday to Sunday 8am–8pm for newspapers • alcohol • fresh • frozen • grocery • sweets • cards • cleaning • cigarettes • paypoint • stamps

> 01890 781796 follow us on facebook







Tel: 07399501715